FINANCIAL HIGHLIGHTS

FIVE YEARS GROUP FINANCIAL HIGHLIGHTS

Financial Year Ended	30.6.2022 ⁽¹⁾	31.12.2020	31.12.2019	31.12.2018	31.12.2017
	(18 months)				
Operating Revenue (RM' million)	364	212	194	169	119
(Loss)/Profit Before Taxation (RM' million)	(139)	45	(13)	(24)	29
(Loss)/Profit Attributable to the owners of the Company (RM' million)	(134)	40	(14)	(27)	25
Total Assets (RM' million)	777	881	839	757	779
Total Borrowings (RM' million)	19	-	-	-	-
Shareholders' Equity (RM' million)	379	533	505	547	559
Basic (Loss)/Earnings per Share (sen)	(50.9)	14.8	(5.3)	(10.0)	9.2
Net Asset per Share (RM)	1.4	2.0	1.8	2.0	2.0
Return on Equity (%)	-35%	8.4%	-2.5%	-4.5%	5.1%
Return on Total Assets (%)	-18%	5.1%	-1.5%	-3.2%	3.7%

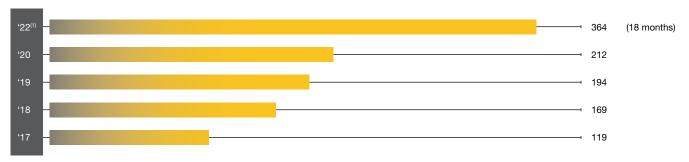
⁽¹⁾ MAAG had on 22 June 2021 changed its financial year-end from 31 December to 30 June. As such, the financial period ended 30 June 2022 comprised 18 months from 1 January 2021 to 30 June 2022.

FINANCIAL HIGHLIGHTS

(CONTINUED)

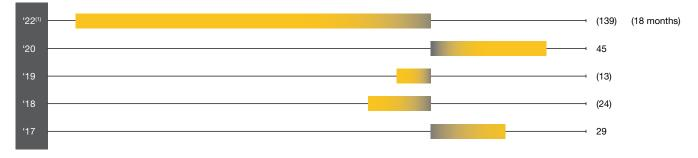
OPERATING REVENUE





(LOSS)/PROFIT BEFORE TAXATION

(RM' Million)




TOTAL ASSETS (RM' Million)



SHAREHOLDERS' EQUITY

(RM' Million)



⁽¹⁾ MAAG had on 22 June 2021 changed its financial year-end from 31 December to 30 June. As such, the financial period ended 30 June 2022 comprised 18 months from 1 January 2021 to 30 June 2022.